


VBus.net

Internet access to your solar thermal and heating system with just a few clicks

www.vbus.net



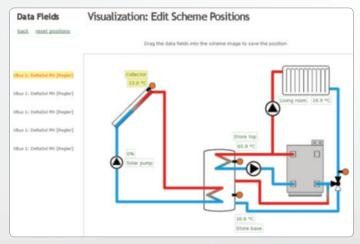
✓ Personalised filters for customised data displays

✓ Data progress charts as live data displays or diagrams

✓ Optional publication of system data with only one click

required

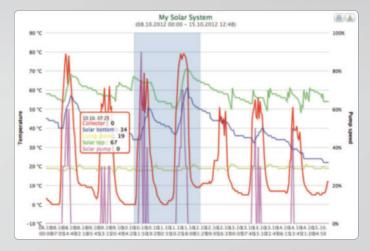
* For DL2 Dataloggers puchased in 2013, there will soon be a free-of-charge firmware upgrade available. For earlier product versions, the update will be available for a 20 euro fee.



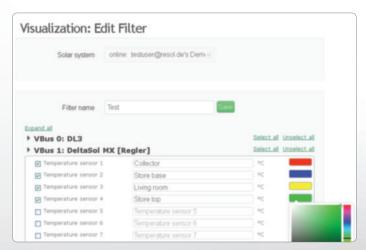
Live Schemes: Show your live data values in front of a schematic image of your solar system. Simply drag and drop the element to position it on the image on the right.

| Visualization: Edit Image | | |
|---|----------------------------------|-----------|
| Solar system | online: testuser@resol.de's Demi | |
| Image name | Test image | Save |
| Default images Stores Collectors Just click on the image you | Show all Show default | New image |
| | | |

Images: Save scheme images of your solar system for further use in your live schemes. Choose an image from a selection of standard images or upload your own custom image.



Diagrams: Show your stored data values as a diagram for a custom range of time.



Filter: Create selections of your desired data points for further use in your downloads, live schemes and diagrams. Rename the default names and pick a custom colour for your diagram line.



Downloads: Download the stored data values of your solar system in different file types for a custom range of time.



Zoom: Zoom in on a part of a diagram to take a closer look at the data progress.

Do you have any further questions? We have the answers: